

# Handheld Ref/Keratometer HandyRef-K Handheld Refractometer HandyRef



THE ART OF EYE CARE

# A valued assistant that is always at hand

Wouldn't you want to be able to take an accurate measurement anytime and anywhere? NIDEK's HandyRef-K/HandyRef provides the solution.

You can achieve an excellent measurement with this compact body design with one hand. The HandyRef-K/HandyRef will come in "HANDY" as a reliable partner that you can always count on.

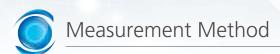
Measurement Method and Measurement Mode

Anytime-anywhere Handheld Measurement

Excellence of Advanced Functions



# High Measurement Accuracy

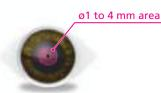


# **Pupil Zone Imaging Method**

The HandyRef-K/HandyRef analyzes a wide area (Max. 4 mm diameter) pupil zone. By measuring the light coming through the pupil zone in a wide area, more accurate measurement data closer to the subjective refraction is now possible. Small pupil (Min. 2 mm diameter) can also be measured.

# Super Luminescent Diode (SLD) and Highly Sensitive CCD

Super luminescent diode (SLD) light source provides a sharper and better defined ring image compared to the conventional LED. The highly sensitive CCD camera detects the image even if the fundus reflection is weak.







## SynchroScan Technology

The HandyRef-K/HandyRef adopted an excellent measurement method; "SynchroScan Technology". Measurements start when the alignment starts, and locks in the data when alignment becomes optimal as a measurement value. It provides a more stable measurement value more effectively and efficiently.



10 0000

QK

# **Excellence of Advanced Functions**

# Full Graphic LCD with 3.5-inch Color Screen

The full graphic 3.5-inch color LCD is 40% larger than the previous model. Clear screen design and intuitive icons similar to the ARK-1/AR-1 series provide high user-friendliness.



### **Supine Position Mode**


By tilting the instrument 60° or more downward, it enters supine position mode automatically. When measuring from patient's side, the cylinder axis is compensated by 90° before display.



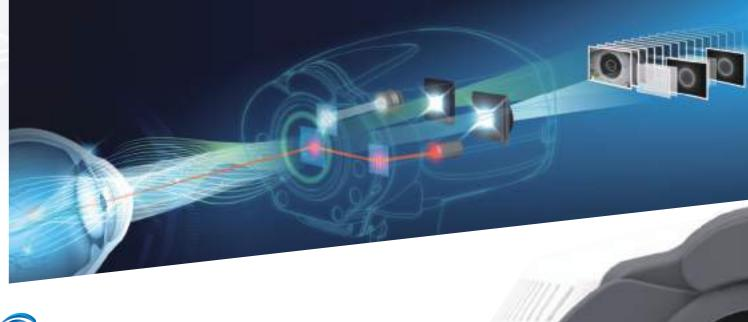


# **Focusing Indicator**

By detecting the distance between the instrument and patient's eye, the alignment guide mark is displayed on the screen to facilitate smooth measurement.









# Measurement Mode

### **Auto Shot Mode**

When the alignment/focusing becomes optimal, the HandyRef-K/HandyRef gets the measurement data automatically. If unstable data is included, additional measurement automatically starts.

### **Cataract Measurement Mode**

If appropriate data cannot be obtained by standard measurement, it enters the cataract measurement mode automatically to harvest the data more easily.

# **Quick Measurement Mode**

The quick measurement mode provides faster and simpler measurement for patients who have difficulty in alignment. By relaxing the measurement range, children or patients whose eye movement is not stable can still be measured smoothly.

### **Additional Measurement Mode**

If the measurement data obtained by auto shot is not reliable, additional measurement will automatically be performed by additional measurement (AM) mode.

# **Axis Correction Function**

The sensor detects the inclination of the instrument to display the automatically corrected axis.\*





\*When the axis correction parameter is set to "YES"

### **Pupil Size Measurement**

Pupil size measurement is performed automatically during AR measurement. By changing the parameter setting, the pupil size can also be manually measured.

# **Retroillumination Image Observation**

Retroillumination image enables the observation of any opacity within the optical media. The last capture image can be saved.



### **R/L Auto Detection**

Patient's right/left eye can be detected automatically and R or L icon will be displayed on the screen.





# Keratometry Measurement with Mire Ring (available for the HandyRef-K)

The HandyRef-K measures keratometry with mire ring, reducing interference from eyelids.

# Contact Lens Measurement Function\* (available for the HandyRef-K)

Curvature of contact lenses can be measured with the provided contact lens holder.
\*Soft contact lenses cannot be measured.

# Convenient Portability



# Anytime-anywhere Handheld Measurement

# **Lightweight Compact Design**

The HandyRef-K/HandyRef is lightweight and also has excellent weight distribution. Its compact design makes it easy to hold, balance, and use. Intelligently designed button layout is also useful in one-handed operation.

# Removable Magnetic Occluders

Removable magnetic occluders cover unmeasured eye to enable the other eye to fixate on the target.





# Improved Usability by Innovative Functionality

# **Memory Data Management**

The measurement data of 50 patients (100 eyes) can be saved in the main body memory.



# **Melody Function**

For inexperienced patients like children, the melody function can be of help. It can ease patient's anxiety and draw attention.



### **Summary Screen**

Various measurement values can be displayed together on the summary screen. Operator can visualize and appreciate the whole picture of each patient's eye condition at a glance.



# Printer Function (available for the printer-equipped model)

Auto cutter function is included. By using IR or wireless LAN (WLAN) connection, measurement data can be printed even if the main body and station are separated.







# Easier Usability through Optional Accessories

### **Carrying Case**

Three types of carrying case are available, a case including the portable stand, one only for the main body and station, and one only for the portable stand.

Type 1: Carrying case for HandyRef series with portable stand

Type 2: Carrying case for HandyRef series

Type 3: Carrying case for portable stand



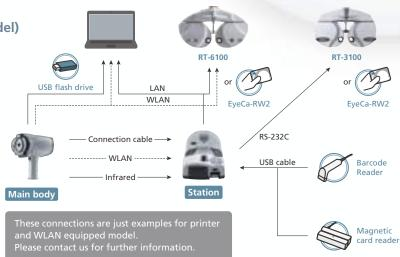
# Connection with NIDEK RT (available for the printer-equipped model)

LAN/WLAN, RS232C cable and EyeCa-RW2 (Eye Care card) provide quick and easy data transfer from the HandyRef-K/HandyRef to RT\*.

\*The specifications for data transfer differ according to RT.

### **Connection with PC**

Measurement data transfer to a PC through LAN/WLAN or USB flash drive is possible.





# Selectable Model Types

With the various models available, the HandyRef-K/HandyRef will satisfy every user's needs. Two types of fixation target are available (scenery or children's).\* \*This is factory setting: Not able to change the fixation target type later.

Туре	А		В		С		D	
Printer	<b>√</b>	<b>✓</b>			<b>√</b>	<b>✓</b>		
WLAN for Main Body	<b>√</b>	<b>✓</b>	✓	<b>✓</b>				
WLAN for Station	<b>√</b>	<b>✓</b>						
Fixation Target	Scenery	Children's	Scenery	Children's	Scenery	Children's	Scenery	Children's

Please contact us for further information.



### **Portable Stand**

By using the portable stand, the HandyRef-K/HandyRef can be used as a desktop device. It prevents hand tremor and makes more accurate measurement possible.



# HandyRef-K/HandyRef Specifications

Main body						
Auto refractometer						
Measurement range	Sphere -20.00 to +20.00 D (VD = 12 mm)					
	(0.12/0.25 D increments)					
	Cylinder 0 to ±12.00 D (0.12/0.25 D increments)					
	Axis 0 to 180° (1°/5° increments)					
Minimum measurable pupil diameter	ø2 mm					
Auto keratometer*1						
Measurement range	Curvature radius 5.00 to 13.00 mm (0.01 mm increments)					
	Refractive power 25.96 to 67.50 D (0.12/0.25 D increments)					
	Cylindrical power 0 to ±12.00 D (0.12/0.25 D increments)					
	Axis 0 to 180° (1°/5° increments)					
Sagittal measurement	25° each from the center (superior side, inferior side, temporal side, nasal side)					
Pupil size measurement range	1.0 to 10.0 mm (0.1 mm increments)					
Fixation Target	Scenery or children's					
Display	3.5-inch color LCD					
Interface	USB: 1 port					
	Wireless LAN (WLAN): 1ch (WLAN-equipped model only)*2					
Power Specification						
Battery pack	Lithium-ion battery (7.2 V 1800 mAh)					
Station feed	DC 9 V 2 A (maximum)					
Dimensions/Mass	206 (W) $\times$ 181 (D) $\times$ 224 (H) mm (including occluders) / 998 g (including battery pack)					
	8.1 (W) x 7.1 (D) x 8.8 (H)" (including occluders) / 2.2 lbs. (including battery pack)					
Station						
Printer	Thermal line printer with easy loading and auto cutter (printer-equipped model only)					
Interface	USB: 1 port, LAN: 1 port, RS-232C: 1 port (printer-equipped model only)					
Battery charging						
Battery pack	Lithium-ion battery (7.2 V 1800 mAh)					
Charging time	When inserted in the main body: Approx. 180 min. (when the main body is placed on the station)					
	When inserted in the battery slot: Approx. 140 min.					
Power supply	AC 100 to 240 V, 50/60 Hz					
Power consumption	60 VA					
Dimensions/Mass	224 (W) x 283 (D) x 147 (H) mm / 2.7 kg (printer-equipped model), 2.5 kg (model without printer)					
	8.8 (W) x 11.1 (D) x 5.8 (H)" / 5.9 lbs. (printer-equipped model), 5.5 lbs. (model without printer)					
Standard accessories	Occluder, Neck strap, Printer paper (printer-equipped model only), Power cord, Connection cable,					
	Battery pack, Dust cover, Spherical model eye, Contact lens holder*1					
Optional accessories	Carrying case for HandyRef series with portable stand, Carrying case for HandyRef series, Carrying case for portable stand					
	Barcode scanner, Magnetic card reader, EyeCa-RW2, Eye Care card, Communication cable, Battery pack, USB flash drive					

<sup>\*1</sup> Only for the HandyRef-K

Product/Model name: HANDHELD REF/KERATOMETER HandyRef-K HANDHELD REFRACTOMETER HandyRef

Brochure and listed features of the device are intended for non-US practitioners. Specifications may vary depending on circumstances in each country. Specifications and design are subject to change without notice.



HEAD OFFICE (International Div.) 34-14 Maehama, Hiroishi-cho, Gamagori, Aichi 443-0038, JAPAN TEL: +81-533-67-8895 URL: www.nidek.com [ Manufacturer ]

TOKYO OFFICE (International Div.) 3F Sumitomo Fudosan Hongo Bldg., 3-22-5 Hongo, Bunkyo-ku, Tokyo 113-0033, JAPAN TEL: +81-3-5844-2641 URL: www.nidek.com

NIDEK INC. 2040 Corporate Court, San Jose, CA 95131, U.S.A. TEL: +1-800-223-9044 (US Only) URL: usa.nidek.com

NIDEK S.A. Europarc, 13 rue Auguste Perret, 94042 Créteil, FRANCE TEL: +33-1-49 80 97 97 URL: www.nidek.fr

NIDEK TECHNOLOGIES S.R.L. Via dell'Artigianato, 6/A, 35020 Albignasego (Padova), ITALY

Media Park, No.1027 Chang TEL: +39 049 8629200/8626399 Shanghai, CHINA 200050 URL: www.nidektechnologies.it TEL: +86 021-5212-7942 URL: www.nidek-china.cn

NIDEK (SHANGHAI) CO., LTD. NIDEK SINGAPORE PTE. LTD. Rm3205,Shanghai Multi Ning Rd, Chang Ning District,

51 Changi Business Park Central 2, #06-14, The Signature 486066, SINGAPORE TEL: +65 6588 0389 URL: www.nidek.sg

<sup>\*2</sup> Only for the countries (regions) certified by the Radio Law